# **IBS-102FX Series**

Industrial 2-port optical bypass switch for fiber optical network with 4xLC duplex Connector

#### **Features**

- Support 100M/1G/10G optical bypass function of 2 port duplex or 4 port simplex fiber connection
- Different models supported for multi-mode or single-mode optical fiber
- Low insertions loss
- Throughput not affected and no extra delay
- Bypass switching time < 10ms</li>
- Dual wide-range power inputs: 12~48VDC
- Relay output for power failure warning
- Rigid IP-30 housing design
- DIN-Rail/Wall-mount installation















#### Introduction

IBS-102FX series are the external Bypass switches for 100M/1G/10G fiber optical networks. These fiber optical bypass switches protect the network from failures and subsequent maintenance by ensuring network integrity during power loss. Each of these fiber optical bypass switches includes Network ports and Monitor ports. The Network ports are used for connection to main-network connections and provide protection mechanism, and the Monitor ports are used for down-link local networking device. When the power is on, the operation mode of the Bypass switch is set to Normal, and the local networking device is connected with main-network. When power failure occurs, the Bypass switch is swiftly set to bypass mode to isolate the main-network from the local networking device.

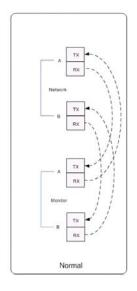
#### **Practical Operation**


#### **Normal mode:**

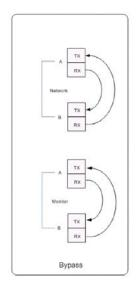
The Bypass switch diverts the data from the Network ports data to the Monitor ports.

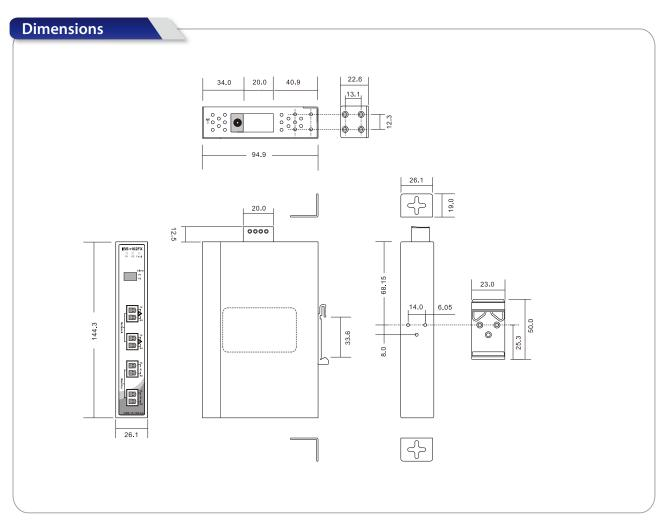
#### Bypass mode:

The Network data traffic routed directly to the other Network port. And the Monitor data traffic routed directly to the other Monitor port.









(Unit=mm)

# Specifications

ORing Bypass Switch Model	IBS-102FX-SS-LC	IBS-102FX-MM-LC		
Physical Ports				
LC connector	4 Duplex Single-mode LC connector	4 Duplex Multi-mode LC connector		
Fiber Ethernet				
Optical Fiber	Single-mode: 9/125µm	Multi-mode: 50/125μm or 62.5/125μm		
Operating Wavelength	1260 ~ 1570 nm	780 ~ 1350 nm		
Insert loss	typical 1.2 dB, Maximun 1.6 dB	< 1.0 dB		
Switch time	< 10ms			
DIP Switch Settings				
DIP Swicth No.1	Power-1 failed warning detection — (On) relay enable (Off) relay disable			
DIP Switch No.2	Power-2 failed warning detection — (On) relay enable (Off) relay disable			
LED Indicators				
Power indicator	Green: power LED x 2.	Green: power LED x 2.		
Normal indicator	Green On : Operated in normal mode			
Fault indicator Fault contact	Amber : Indicates power failure occurred	Amber: Indicates power failure occurred		
Relay	Relay output for power failure warning	Relay output for power failure warning		
Power	, , ,			
Input power	Dual 12~48 VDC power inputs at DC-Jack and 4-pin termina	Dual 12~48 VDC power inputs at DC-Jack and 4-pin terminal block		
Power consumption (Typ.)	2.7 Watts			
Overload current protection	Present			
Reverse Polarity	Present on terminal block			
Physical Characteristics				
Enclosure	IP-30			
Dimensions (W x D x H)	26.1(W) x 94.9(D) x 144.3(H) mm (1.03 x 3.74 x 5.68 inch.)			
Weight (g)	405g			
Environmental				
Storage Temperature	-40 to 85°C (-40 to 185°F)			
Operating Temperature	-20 to 70°C (-4 to 158°F)			
Operating Humidity	10% to 90% Non-condensing			
Regulatory Approvals				
EMI	FCC Part 15, CISPR (EN55022) class A	FCC Part 15, CISPR (EN55022) class A		
EMS	EN61000-4-2 (ESD), EN61000-4-3 (RS), EN61000-4-4 (EFT), EN61000-4-5 (Surge), EN61000-4-6 (CS), EN61000-4-8, EN61000-4-11			
Shock	IEC60068-2-27			
Free Fall	IEC60068-2-32			
Vibration	IEC60068-2-6			
Warranty	1 year			

### **Ordering Information**

## IBS-10 A FX-BB-LC

Code Definition	Networking Port Number	Single mode or Multi mode
Option	- <b>2:</b> 2 ports	- MM: Multi-mode - SS: Single-mode

	Model Name	Description	
Available Model	IBS-102FX-MM-LC	Industrial 2-port bypass switch for fiber optical network with 4xLC duplex, multi-mode, LC connector	
	IBS-102FX-SS-LC	Industrial 2-port bypass switch for fiber optical network with 4xLC duplex, single-mode, LC connector	
Packing List  • IBS-102FX  • Wall-mount Kit  • DIN-Rail Kit  • Quick Installation Guide		Optional Accessories (Can be purchased separately)  • DR-45 series: 45 Watts DIN-Rail power supply  • DR-75 series: 75 Watts DIN-Rail power supply  • DR-120 series: 120 Watts DIN-Rail power supply  • PAA-121000, 12VDC/1000mA 12W Power Adapter with universal 100 to 240VAC input, US plug  • PAE-121000, 12VDC/1000mA 12W Power Adapter with universal 100 to 240VAC input, EU plug	